

MCE & Napa County

February 6, 2024

Dave Garti, Community Development Manager



MISSION

Confront the climate crisis by eliminating fossil fuel greenhouse gas emissions, producing renewable energy, and creating equitable community benefits. **1.5 million** homes and businesses

585,000 electric accounts

37 member communities

300,000+ metric tons CO2 reduced

Not-for-Profit Public Agency

Solano County

4

Marin County



Contra Costa County

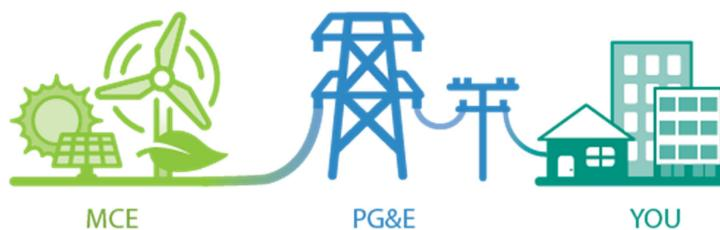
Napa County



33 Board Members. Elected officials. No tax dollars.



HOW MCE WORKS



MCE Buys and builds cleaner energy

PG&E

Delivers energy, maintains lines, and sends bills

Benefit from renewables, choice, and local control

How Electric Service Works



Sample Bill

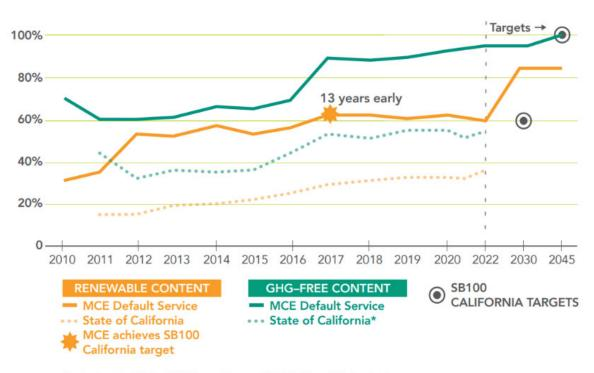
	IERGY STATEMENT w.pge.com/MyEnergy	Stateme	unt No: nt Date: e Date:	06/0	6789-0 8/2022 9/2022		
Service F DEE P. GREE 123 MAIN ST. VALLEJO, CA	PG&E www.pge.com/MyEn				Statem	count No: nent Date: Due Date:	0123456789-0 06/08/2022 06/29/2022
	Service For:	Your Acco	Your Account Summary				
MCE charges		Payment(s) Re	Amount Due on Previous Statement Payment(s) Received Since Last Statement Previous Unpaid Balance				
	lace PG&E's	MCE Electric G	Current PG&E Electric Delivery Charges MCE Electric Generation Charges Current Gas Charges				
	Saturday 8 a.m5 p.m. Phone: 1-800-743-5000 www.pge.com/MyEnergy	Total Amo	unt Due	e by 0	6/29/202	22	\$168.14

CLEAN ENERGY LEADERSHIP

60% renewable compared to 38% from traditional service

95% greenhouse gas-free

Met state goals 23 years early



(MCE

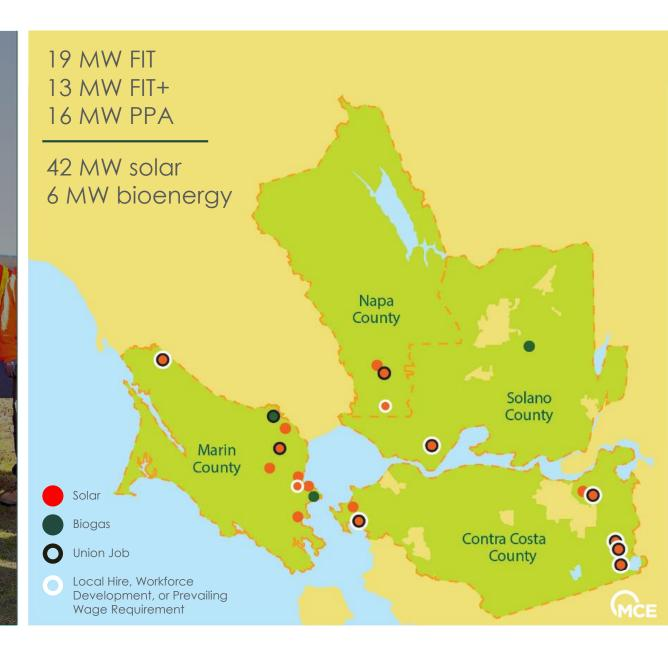
*Estimation. See MCE's 2022 Power Content Label CA Power Mix for details.



LOCAL RENEWABLE ENERGY PROJECTS

22 Projects 48 MW

Renewable generation, prevailing wage, and local hire requirements





Energy Efficiency

Audits, Rebates, Usage Reduction

- \$2.4M in rebates
- Over 1,200 customers served



Electric **Vehicles**

Vehicle and Charging Station Rebates

- Over 1,100 EV charging ports installed • 300+ vehicle rebates



Energy Resiliency

Distributed Resources, Demand Response, Virtual Power Plant, and Behavioral Programs

• Shifting load out of peak hours



Electrification

Heat Pump Installs and **Contractor Training**

• 25+ contractors engaged and 125 pumps installed



Equity, Health, & Safety

Health, Safety, and **Resiliency Upgrades**

- 200 portable batteries distributed
- \$750,000 in solar rebates

Your Dollars at Work



Electric Vehicle Programs

Workplace & Multifamily Charging

Up to \$3,500 rebates Stacks with other incentives

Income-Qualified EV Instant Rebates

Up to \$3,500 for new or leased EVs at participating dealers Stacks with other incentives





Energy Efficiency Programs

Multifamily Energy Efficiency Rebates

Up to \$6,000 per unit for qualified affordable housing Free assessment and consultation

Commercial Energy Efficiency Programs

Free assessment and consultations Operate more efficiently by reducing costs and improving productivity





The Power of MCE

300,000 metric tons of GHGs eliminated since 2010
60% renewable since 2017, 100% renewable option
95% carbon-free since 2022
\$249 million reinvested in MCE communities since 2010
\$3 billion committed to building new CA renewable projects
48 megawatts of renewable projects built in our service area
2.9 million labor hours supported, 6,300 jobs created



MCEAND NAPA COUNTY



13

Programs and Community

Program Highlights

 Over \$1.1M received from Energy Sustainability programs

Community Engagement and Sponsorships

- Sponsor of Earth Day Napa and BikeFest
- Sponsor of Community Based
 Organizations
- Members of Napa County Chamber of Commerce







14

Partnership Opportunities

Partnership Opportunities with Napa County

- Energy Efficiency Programs
- Facilitating Climate Action Planning
 - Meeting with Staff
 - Information Sharing
 - Grant Funding Opportunities
- Community Engagement and Outreach
 - 4 to 9 Campaign
 - Cobranding Campaign



(ACE



THANK YOU!

16

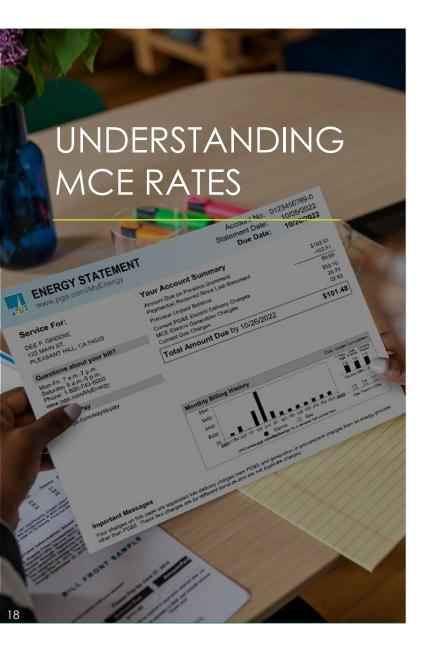
mceCleanEnergy.org | @mceCleanEnergy info@mceCleanEnergy.org

MCE staff at the MCE staff retreat 2023

San Rafael, CA

APPENDIX

MCE



- MCE sets rates for electricity generation only. MCE <u>does not</u> set rates for electric delivery, or natural gas.
- MCE typically sets its rates once a year.
- MCE's rates are released to the public with a 30-day review and comment period. All rate changes are reviewed publicly by MCE's Board of Directors and approved in a voting meeting.

(MCE

POWER PURCHASING

GWh

12000

10000

8000

6000

4000

2000

0

2020

2021

2022

- Annual assessment of \bullet energy needs
- Meeting state \bullet mandates for 118% of peak load
- Focusing on clean \bullet resources

2023 2024 2025 2026 2027 2028 2029 2030 2031 2032 2033 Baseline Retail Net Load Electric Vehicle Load Building Electrification Distribution Losses 1/1 Net Energy Metering Netering Total Net Load MCE

MCE Net Load Forecast: 2023-2032

2022 POWER CONTENT



	PG&E	MCE Light Green	MCE Deep Green
Renewable (%)	38%	60%	100%
Bioenergy	5	5	0
Geothermal	1	5	0
Small Hydro	2	4	0
Solar	22	28	50
Wind	9	17	50
Large Hydro	8	40	0
Natural Gas	5	0	0
Nuclear	49	0	0
Unspecified/ Other	0	1	0
			(MĊ

20