



### **Presentation Overview**




- Definitions and disasters
- FEMA Funding
  - How does it work?
  - How much has Napa received to date?
  - How do we decide when to release restrictions?
- Individual Disaster Events
- Questions?

## **Definitions**




FEMA	Federal Emergency Management Agency
CalOES	California Governor's Office of Emergency Services
Recipient	Entity that directly receives federal awards
Subrecipient	Entity that receives federal awards passed through the recipient

## Napa County Declared Disasters



- 2014 Earthquake #4193
- 2015 Valley Fire #5112
- 2017 Fire Complex #4344
- 2017 Storm #4301
- 2017 Storm #4305
- 2017 Storm #4308
- 2019 Storm #4434
- 2020 LNU Fire #4558
- 2020 Glass Fire #4569
- 2023 Storms #4683

## **FEMA Funding**




Local Response State Response Request for Federal Help

Damage Assessment Presidential Declaration

- ✓ CalOES is the direct recipient of FEMA funds
- ✓ Napa County is CalOES' subrecipient


## **FEMA Funding Process**



- Presidential Declaration
- Project Eligibility
- Project payments how are they received?
- Final project approval and closeout
- Audits and potential claw-back

Because of this uncertainty, the BOS has previously supported the Auditor-Controller's policy of holding cash in a restricted fund.

## Payment Status to Date



**Total Cash Received** 

**Total Cash Released** 

**Total Cash Restricted** 

\$ 20,384,484


(7,252,677)

\$ 13,131,807

Estimated Payments Still Expected

\$ 5,300,000

### Closeout Process



County submits "P.4" Closeout Report to CalOES






**FEMA responds to FIR** with final approved amounts

CalOES Financial Processing Unit (FPU) does **final reconciliation** 





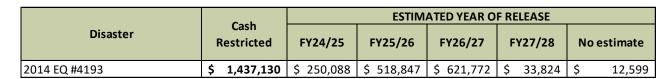
### Individual Disasters Overview

# 2014 Earthquake



Photo: Napa Valley Register

## 2014 Earthquake (#4193)



Additional									
	Cash								
Ar	nticipated								
\$	910.000								

Non-Departmental - 1050000	729,925	76,549	48,900	591,877	-	12,599
Measure T - 1220053	-	-	-	-	-	-
Roads Ops - 2040000	29,895	-	-	29,895	-	-
Accum Capital Outlay - 3000000	677,310	173,539	469,947	-	33,824	-
Return to CalOES/FEMA	-	-	-	-	-	-
	\$ 1.437.130	\$ 250.088	\$ 518.847	\$ 621 772	\$ 33.824	\$ 12 599

	-
	-
	-
	910,000
	-
\$	910 000



A Commitment to Service

#### 36 individual projects

27 closed

20 pending CalOES final reconciliation

1 pending FEMA response to CalOES FIR

6 cash already released

9 withdrawn by County

### **Status of Funding:**

Received to date: \$ 4,656,051

Previously released: 3,218,921


Current restriction: \$ 1,437,130

# 2015 Valley Fire



Photo: The Press Democrat

## 2015 Valley Fire (#5112)



- Audit waiver letter received in fiscal year 2019-2020
- 2 individual projects
  - Direct Administration
  - Emergency Protective Measures/Essential Services

### **Status of Funding:**

Received to date: \$ 274,104 Previously released: (274,104)

Current restriction: \$ -

### 2017 Storm Events



## 2017 Storm (#4301)



A Tradition of Stewardship
A Commitment to Service

Disaster	Cas	h Dostrictod		ESTIMATED YEAR OF RELEASE							
Disaster	Cash Restricted		FY24/25	FY25/26	FY26/27	No estimate		Anticipated			
2017 Storm #4301	\$	3,651,069	\$ 2,686,476	\$ 964,593	\$ -	\$ -	\$	1,635,000			
Non-Departmental - 1050000		1,625,638	1,479,651	145,987	-	-		1,550,000			
Measure T - 1220053		1,669,021	913,654	755,367	-	-		80,000			
Roads Ops - 2040000		356,410	293,171	63,239	-	-		5,000			
Accum Capital Outlay - 3000000		-	ı	ı	-	-		-			
Return to CalOES/FEMA		-	-	1	-	-		-			
	\$	3,651,069	\$ 2,686,476	\$ 964,593	\$ -	\$ -	\$	1,635,000			

### 13 individual projects

- 9 closed out, pending CalOES final reconciliation
- 4 withdrawn by the County

### **Status of Funding:**

Received to date: \$ 3,651,069

Previously released: -

Current restriction: \$ 3,651,069

## 2017 Storm (#4305)



A Commitment to Service

Disastor	Cosh Bost	ESTIMATED YEAR OF RELEASE									
Disaster	Cash Rest	F'	Y24/25	FY25/26	FY26/27		No estimate				
2017 Storm #4305	\$ 750,815		\$	49,331	\$ 645,464	\$	-	\$	56,020		
								-			
Non-Departmental - 1050000		3,502		-	3,227		-		275		
Measure T - 1220053	66	8,878		-	616,418		-		52,460		
Roads Ops - 2040000	7	78,435		49,331	25,819		-		3,285		
Accum Capital Outlay - 3000000		-		-	-		-		-		
Return to CalOES/FEMA		-		=	-		-		-		
	\$ 75	0.815	\$	49.331	\$ 645.464	\$	_	\$	56.020		

### 4 individual projects

3 closed out, pending CalOES final reconciliation

1 withdrawn by the County

### **Status of Funding:**

Received to date: \$ 750,815

Previously released: 
Current restriction: \$ 750,815

Additional Cash Anticipated

# 2017 Storm (#4308)



A Tradition of Stewardship
A Commitment to Service

Disaster	Car	sh Restricted		Α	Additional Cash			
Disastei	Cas	sii kestricteu	FY24/25	FY25/26	FY26/27	No estimate		Anticipated
2017 Storm #4308	\$	2,345,500	\$ 904,906	\$1,440,594	\$ -	\$ -	\$	1,455,000
Non-Departmental - 105000	0	923,032	904,906	18,126	-	-		15,000
Measure T - 122005	3	1,146,770	-	1,146,770	-	-		1,440,000
Roads Ops - 204000	0	275,698	-	275,698	-	-		-
Accum Capital Outlay - 300000	0	-	-	-	-	-		-
Return to CalOES/FEM	A	-	-	-	-	-		-
	\$	2,345,500	\$ 904,906	\$1,440,594	\$ -	\$ -	\$	1,455,000

### 20 individual projects

8 closed out, pending CalOES final reconciliation 12 withdrawn by the County

### **Status of Funding:**

Received to date: \$ 2,345,500

Previously released: -

Current restriction: \$ 2,345,500

# 2017 Fire Complex



Photo: Napa Valley Register

## 2017 Fire Complex (#4344)



A Tradition of Stewardship
A Commitment to Service

- Audit waiver letter received in fiscal year 2024-2025
- 10 individual projects
  - Guardrails
  - Debris Removal (County)
  - Debris Removal (Contract)
  - Sign Repair
  - Redwood Road
  - Mutual Aid
  - Donated Resources
  - Emergency Protective Measures
  - Management Costs
  - Local Assistance Center (State only)

### **Status of Funding:**

Received to date: \$ 3,759,652

Previously released: (3,759,652)

Current restriction: \$ -

# 2019 Storm



Photo: Napa Patch

## 2019 Storm (#4434)



A Tradition of Stewardship

A Commitment to Service

		Cook		ESTIMATED YEAR OF RELEASE											
Disaster		Cash estricted	F	Y24/25	F	Y25/26	F	Y26/27	No estimate						
2019 Storm #4434	\$	277,877	\$	37,503	\$	-	\$	34,607	\$	205,767					
Non-Departmental - 1050000		-		-		-		-		-					
Measure T - 1220053		-		=		=		-		=					
Roads Ops - 2040000		126,156		-		-		-		126,156					
Accum Capital Outlay - 3000000		114,218		-		-		34,607		79,611					
Return to CalOES/FEMA		37,503		37,503		=		-		-					
·	\$	277,877	\$	37,503	\$	-	\$	34,607	\$	205,767					

#### 9 individual projects

- 2 closed
  - 1 pending FEMA response to CalOES FIR
  - 1 pending CalOES FIR submission to FEMA
- 2 small projects ready to close that cannot be until all small projects are done
- 3 ongoing
- 2 withdrawn by the County

return advance of \$37,503 for PW #169 Redwood Road 4.3

### **Status of Funding:**

Received to date: \$ 277,877

Previously released: 
Current restriction: \$ 277,877

Additional Cash Anticipated

# 2020 LNU Fire



Photo: NBC News

## 2020 LNU Fire (#4558)



A Tradition of Stewardship
A Commitment to Service

		Cash					Ad	ditional				
Disaster	Restricted		FY24/25		FY25/26	FY26/27		No estimate				Cash ticipated
2020 LNU Fire #4558	\$	2,690,562	\$	34,468	\$ 2,656,094	\$	-	\$	-		\$	300,000
					ı							
Non-Departmental - 1050000		2,656,094		-	2,656,094		-		-			300,000
Measure T - 1220053		-		=	-		-		-			-
Roads Ops - 2040000		-		-	-		-		-			-
Accum Capital Outlay - 3000000		-		-	-		-		-			-
Return to CalOES/FEMA		34,468		34,468	-		-		-			-
·	\$	2,690,562	\$	34,468	\$ 2,656,094	\$	-	\$	_	_	\$	300,000

### 13 individual projects

- 12 closed
  - 8 pending CalOES final reconciliation
  - 4 pending FEMA response to CalOES FIR
- 1 withdrawn by the County return advance of \$34,468 for PW #154 Pavements Damaged by Fire and Vehicles

#### **Status of Funding:**

Received to date: \$ 2,690,563

Previously released: -

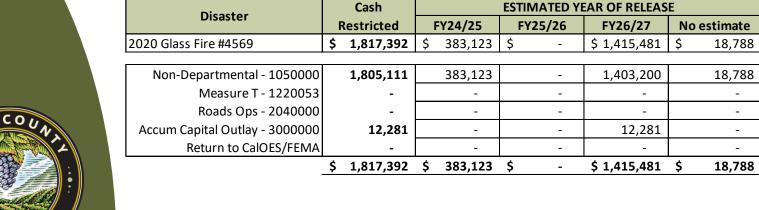
Current restriction: \$ 2,690,563

## 2020 Glass Fire



Photo: Newsweek

## 2020 Glass Fire (#4569)



	Additional
	Cash
,	\$ 1,000,000
	300,000
	-
	-
	700,000
	-
•	\$ 1,000,000

### 11 individual projects

- 8 closed
  - 7 pending CalOES final reconciliation
  - 1 pending CalOES FIR submission to FEMA
- 1 ongoing
- 2 withdrawn by the County

### **Status of Funding:**

Received to date: \$ 1,817,392

Previously released: -

Current restriction: \$ 1,817,392

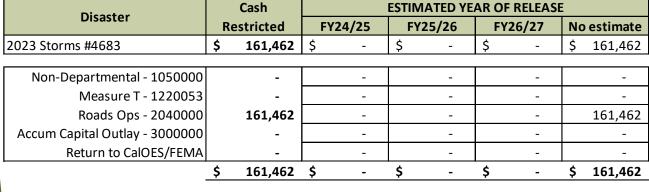


## 2023 Storm



Photo: Press Democrat

## 2023 Storm (#4683)



e	Addit Ca	
2	\$	-
		-
		-
2		-
		-
		-
2	\$	-



A Tradition of Stewardship
A Commitment to Service

### 9 individual projects

- 6 denied and in appeal
- 1 withdrawn by the County
- 2 ready to close but cannot until FEMA determinations on appeals

### **Status of Funding:**

Received to date: \$ 161,462

Previously released: -

Current restriction: \$ 161,462

### Estimated Future Cash Release

					Est	ima	ted Release						
Disaster		Cash Restricted				FY24/25	FY25/26		FY26/27	F	Y27/28	No	estimate
2014 Earthquake #4193	\$	1,437,130	\$	250,088	\$ 518,847	\$	621,772	\$ 33,824 \$		\$	12,599		
2015 Valley Fire #5112		-		-	-		-		-		-		
2017 Storm #4301		3,651,069		2,686,476	964,593		-		-		-		
2017 Storm #4305		750,815		49,331	645,464		-		-		56,020		
2017 Storm #4308		2,345,500		904,906	1,440,594		-		-	-			
2017 Fire Complex #4344 <sup>1</sup>		-		-	-		-		-		-		
2019 Storm #4434		277,877		<b>277,877</b> 37,503 - 34,607		34,607	-			205,767			
2020 LNU Fire #4558		2,690,562		34,468	2,656,094		-		-		-		
2020 Glass Fire #4569		1,817,392		1,817,392		383,123	-		1,415,481		-		18,788
2023 Storms #4683		161,462		-	-		-		-		161,462		
Tot	al <b>\$</b>	13,131,807	\$	4,345,895	\$ 6,225,592	\$	2,071,860	\$	33,824	\$	454,636		
Return to:													
Non-Departmental - 1050000	\$	7,743,302	\$	2,844,229	\$ 2,872,334	\$	1,995,077	\$	-	\$	31,662		
Measure T - 1220053		3,484,669		913,654	2,518,555		-		-		52,460		
Roads Ops - 2040000		1,028,056		342,502	364,756		29,895		-		290,903		
ACO - 3000000		803,809		173,539	469,947		46,888		33,824		79,611		
Return to CalOES/FEMA		71,971		71,971	-		-		-		-		
Tot	al <b>\$</b>	13,131,807	\$	4,345,895	\$ 6,225,592	\$	2,071,860	\$	33,824	\$	454,636		

Α	Additional	
Anticipated		
\$	910,000	
	-	
	1,635,000	
	- 4.455.000	
	1,455,000	
	300,000	
	1,000,000	
	-	
\$	5,300,000	
\$	2,165,000	
	1,520,000	
	5,000	
	1,610,000	
\$	5,300,000	

<sup>&</sup>lt;sup>1</sup> 2017 Fire Complex - \$3,759,652 already released this fiscal year.

# Questions?

