COVID-19 (SARS-CoV-2) UPDATES

1

March 1, 2022

Karen Relucio, MD Public Health Officer Deputy Director of HHSA



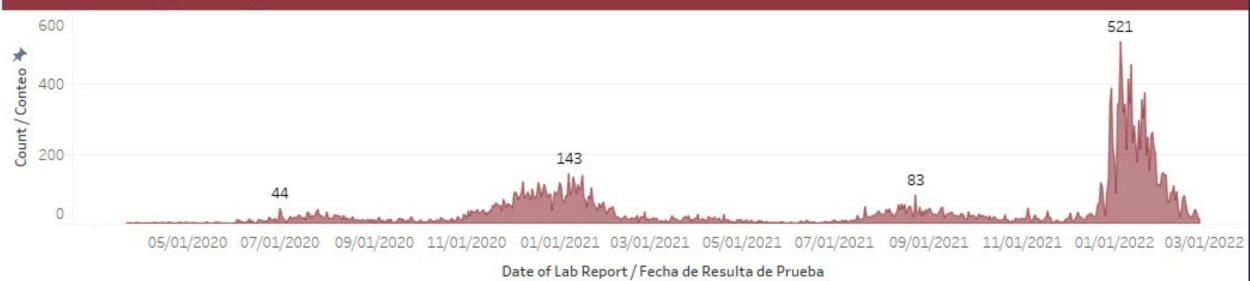
NAPA COUNTYHealth & Human

Services Agency



DAILY CASE COUNTS

Cases per Day / Casos por Día





NAPA COUNTY Health & Human

Services Agency

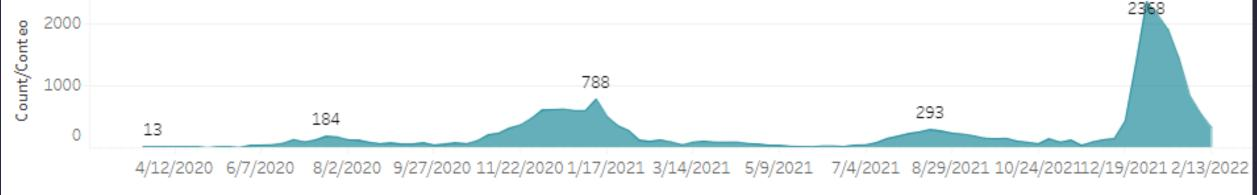


WEEKLY CASE TRENDS

Monthly Summary / Resumen Mensual

	Cases / Casos	Hospitalizations / Hospitalizaciones	Deaths / Muertes
November	406 ¥13%	12 ▼61%	2 ▼67%
December	1967 ▲384%	32 167%	2 0%
January	8282 1321%	93 191%	14 🔺 600%

Timeline of Cases by Week / Cronología de Casos por Semana



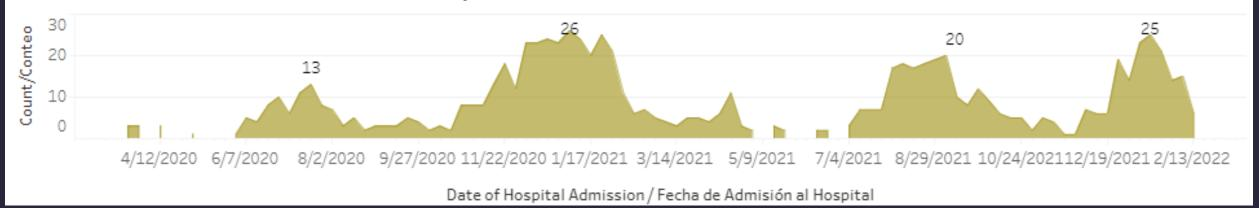
Date of Lab Report / Fecha de Resulta de Prueba





HOSPITALIZATION TRENDS

Timeline of Hospitalizations by Week / Cronología de Hospitalizaciones por Semana

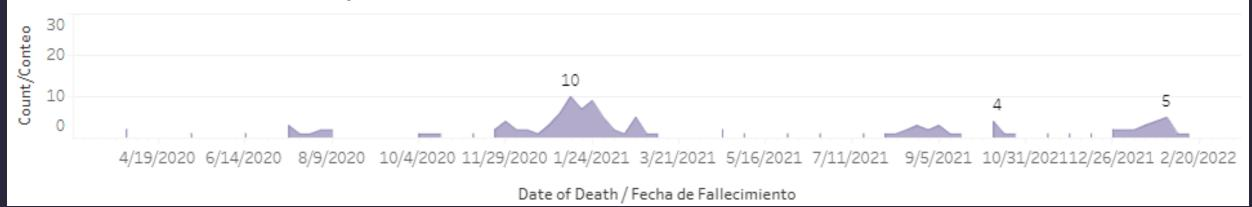






DEATH TRENDS

Timeline of Deaths by Week / Cronología de Muertes por Semana







POST BLUEPRINT METRICS

Napa County COVID-19 Response Snapshot Respuesta al COVID-19 - Resumen del Condado de Napa Week of / Semana de: 2/20/2022 - 2/26/2022

Epidemiological Stability

Outbreaks /Brotes

J

Compared to last week

/ En comparación con

la semana pasada

1

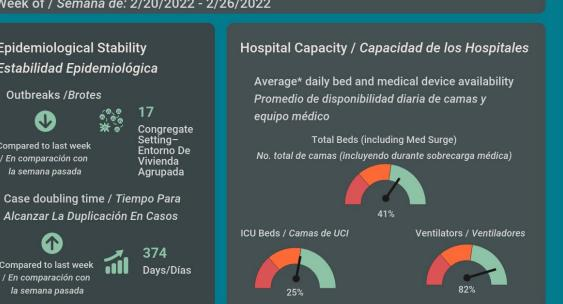
Compared to last week

/ En comparación con la semana pasada

374

Estabilidad Epidemiológica

New Cases per 100,000 25.2 population per day 7-day average Testing positivity 7% 7-day average Health equity testing 9.3% positivity



Hospitalizations Hospitalizaciones^ Last Week/La Semana Pasada 2 Weeks Ago/Hace Dos Semana Metric: Deaths/Muertes^ Last Week/La 0 Semana Pasada 2 Weeks 0 Ago/Hace Dos Semanas

Disease Severity

Gravedad de la Efermedad

*7-Day average / Promedio de 7 días ^Previous week's data may change due to a lag in reporting / Los datos de la semana anterior pueden cambiar debido a un retraso en los informes. Source/Fuente: Napa County Public Health, CA Department of Public Health, CA Emergency Medical Systems



Measures

NAPA COUNTY Health & Human Services Agency

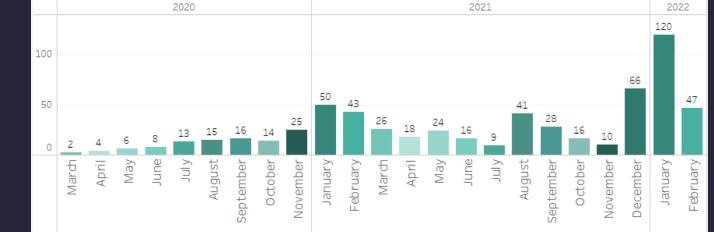
CDPH Estimates

for Napa



2020

Active Outbreaks per month/Brotes activos por mes



Current Outbreaks/*Brotes actuales*

	Closed	Open	Grand Total
Congregate setting/ Entorno de vivienda agrupada	63	17	80
Workplace/ Entorno laboral	163	2	165



We are no longer

reporting school

outbreaks or

exposures

NAPA COUNTY Health & Human Services Agency

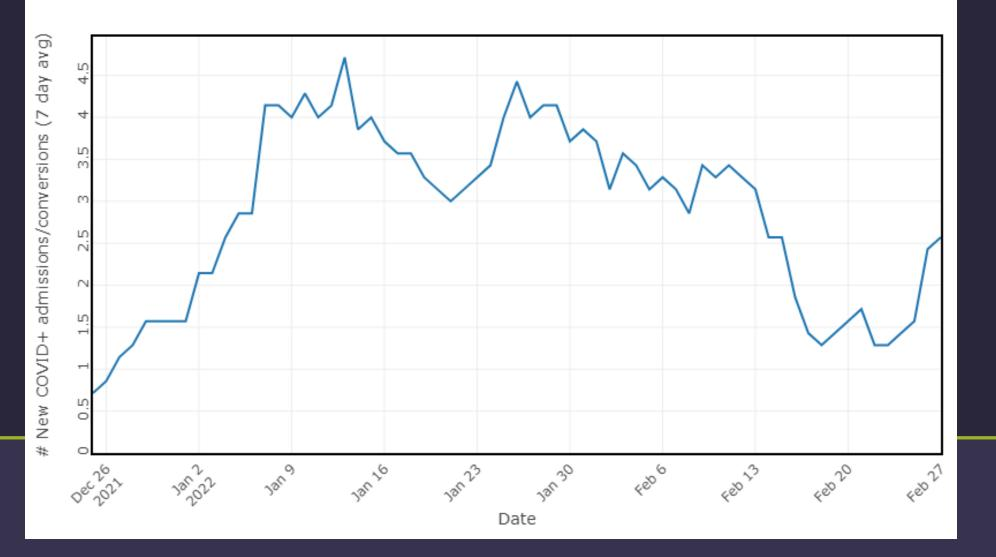
OUTBREAKS



7

NEW HOSPITAL ADMISSIONS

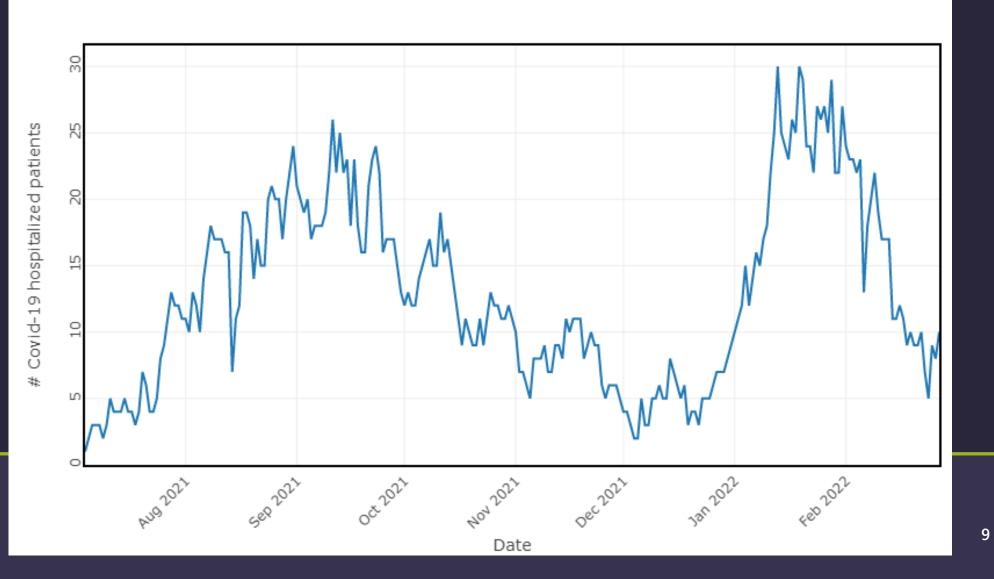
New hospital admissions/conversions (7 day avg) for Napa





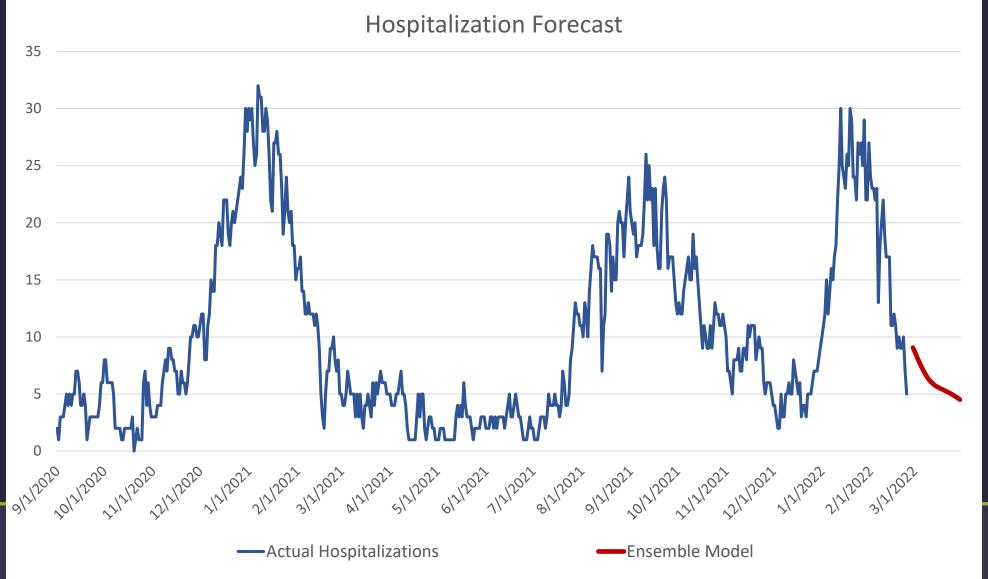
HOSPITALIZED PATIENTS THAT ARE COVID+

of hospitalized patients that are COVID+ for Napa



PACOUNT PACOUNT PACOUNT PACOUNT

HOSPITAL SHORT-TERM FORECAST



The ensemble forecast takes the median of all the forecasts available (e.g. COVID ActNow, Johns Hopkins, Stanford)



CDC CHANGES MAP FROM TRANSMISSION TO COMMUNITY LEVEL

- Combination of three metrics:
 - New COVID-19 admissions per 100,000 population in the past 7 days
 - Percent of staffed inpatient beds occupied by COVID-19 patients
 - Total new COVID-19 cases per 100,000 population in the past 7 days





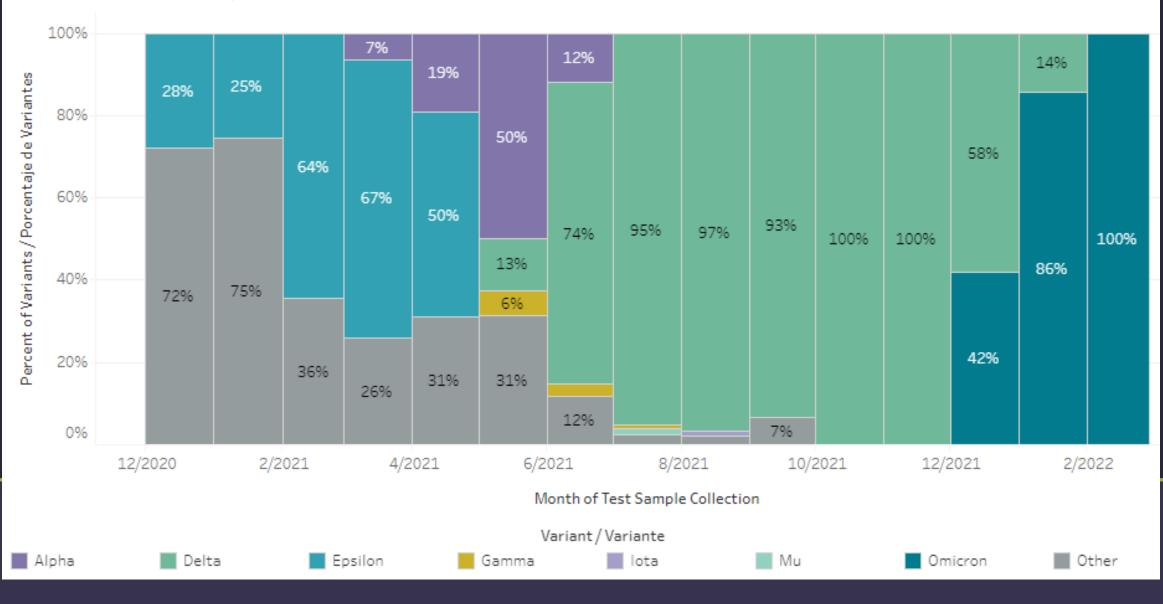
NAPA COUNTY

Health & Human Services Agency

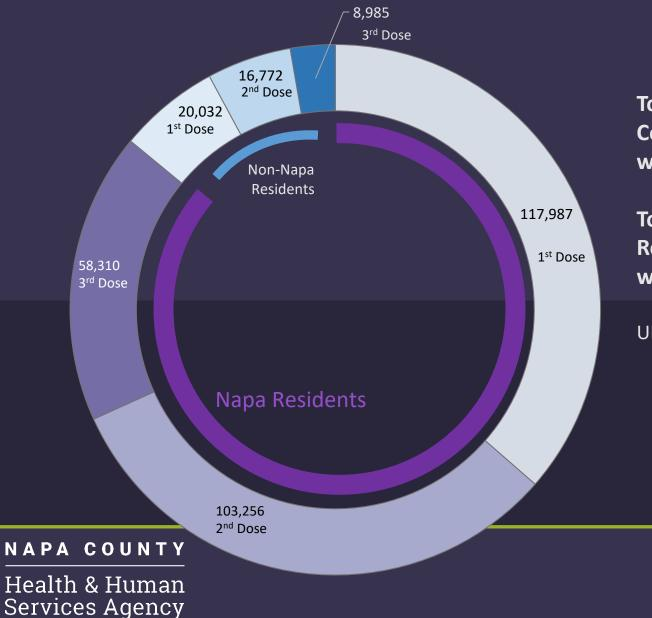


VARIANTS IN NAPA COUNTY

Variants by Month / Variantes por Mes



DOSES ADMINISTERED TO RESIDENTS & NON-RESIDENTS

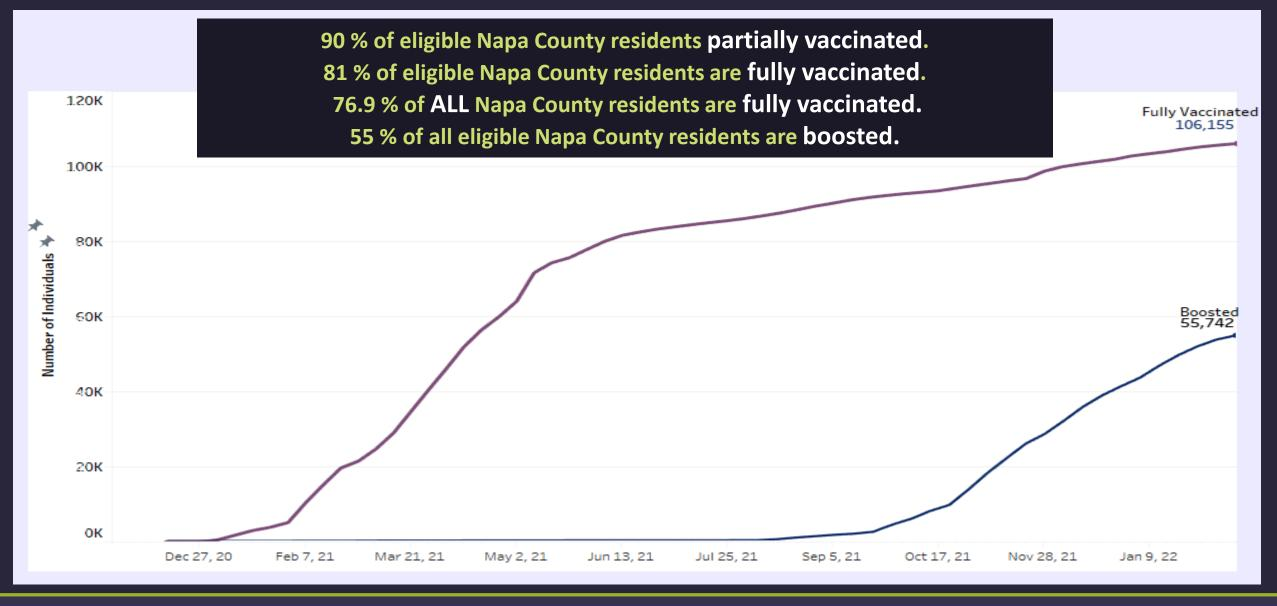


Total Doses Administered in Napa County = 324,946 (+2,083 since last week)

Total Doses Administered to Napa Residents = 280,264 (+1,633 since last week)

UPDATED: 2/24/2022

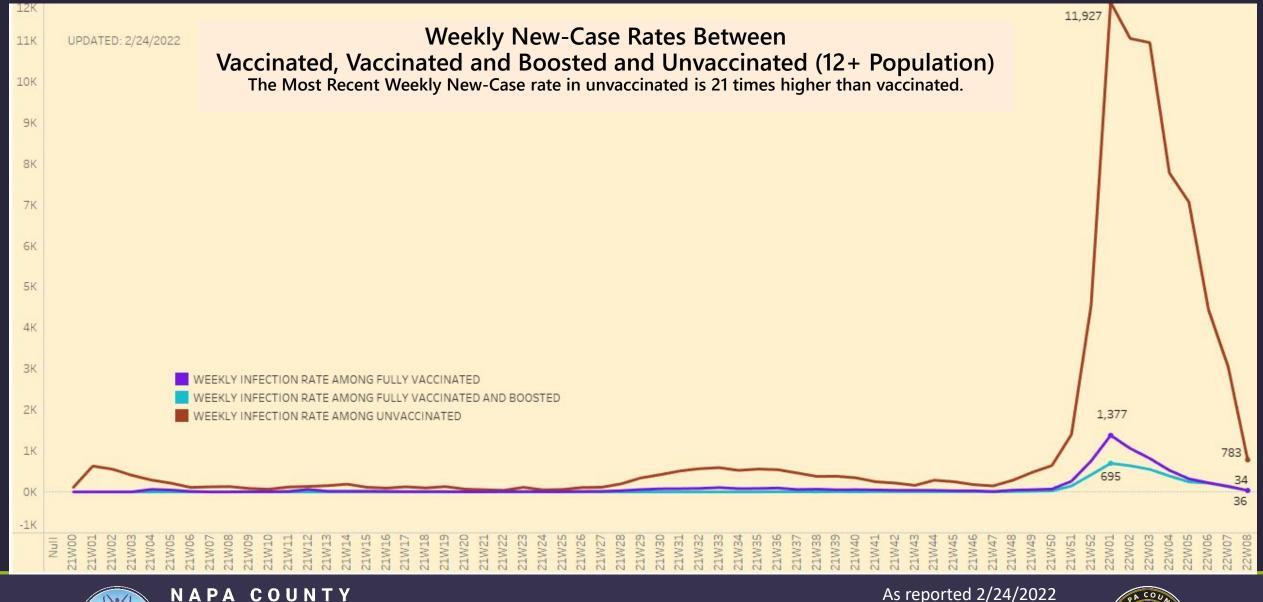






NAPA COUNTY Health & Human Services Agency

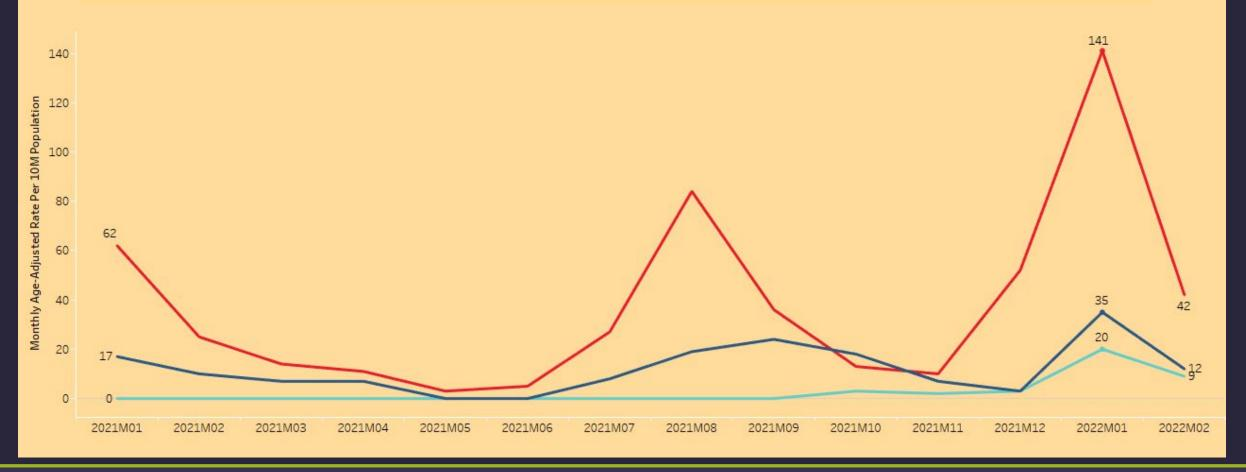




Health & Human Services Agency



Monthly Hospitalization Rate of Covid-19 Among Unvaccinated, Fully Vaccinated and Boosted by Month (adjusted for age)

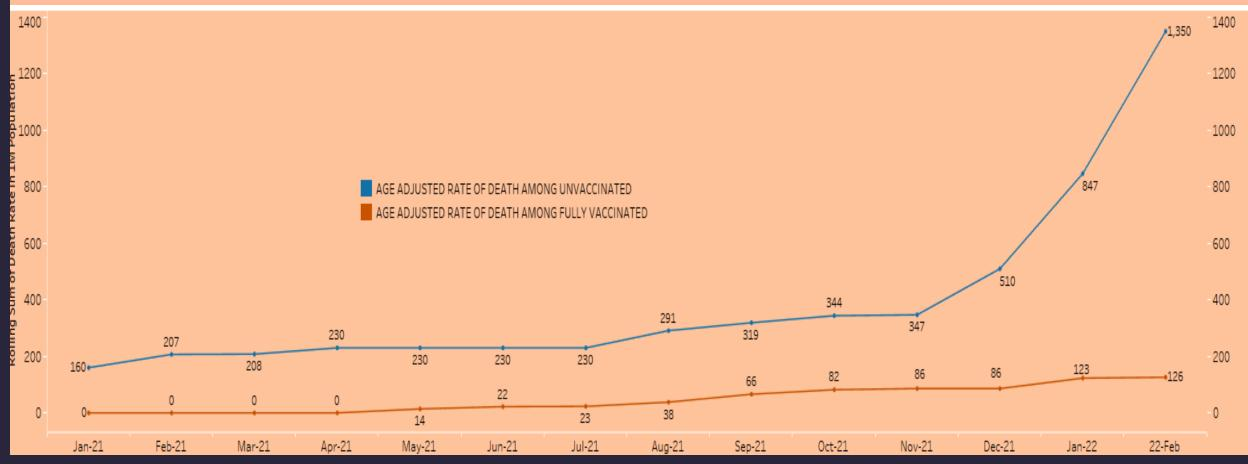




NAPA COUNTY Health & Human Services Agency



Rolling Sum of Death Rate Among Vaccinated and Unvaccinated Population (adjusted for age)





NAPA COUNTY Health & Human Services Agency



CDPH HAS UPDATED ITS MASKING RECOMMENDATIONS

- General public took effect yesterday, February 28
- Schools and childcare will take effect on March 11



NAPA COUNTY

Health & Human Services Agency

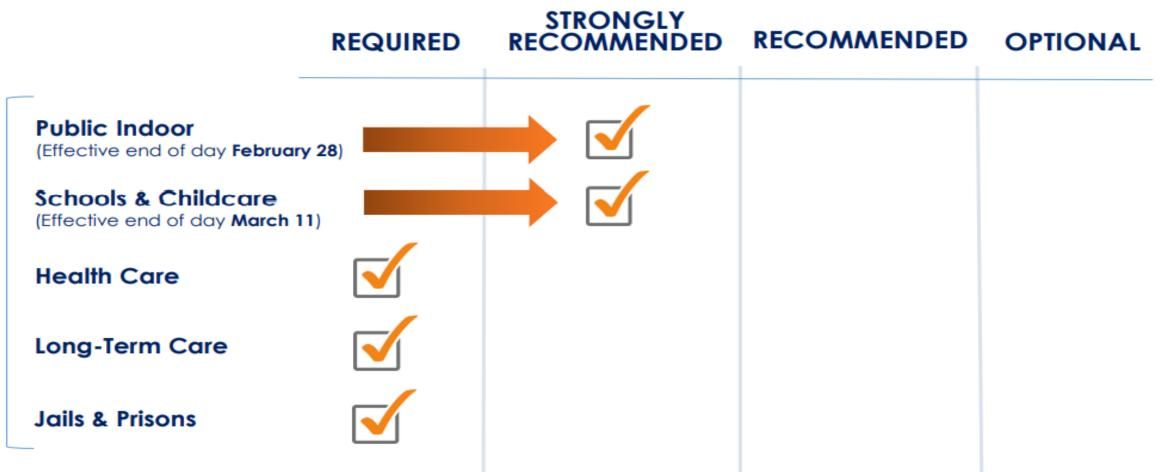


PREVIOUS MASKING GUIDANCE



Adopted from California Health and Human Services Agency

PROPOSED masking guidance in California



NOTE: Locals may have additional requirements beyond the state requirements based on local conditions including community vaccine rates or vaccination rates in schools and childcare facilities.

Adopted from California Health and Human Services Agency

NAPA COUNTY IS FOLLOWING STATE MASKING GUIDANCE

- We have a continued decline in hospitalizations
- Before imposing a local order for large numbers of people, should evaluate the existence of *effective lesser restrictive means to achieve disease control*.
- We have now reached that point as we have multiple tools
 - High community vaccination rates
 - More available therapeutics
 - More testing
 - More availability of upgraded masks
- A more precise approach to protect those at risk is available
- There are federal and state roadmaps to respond to future variant surges



NAPA COUNTY

Health & Human Services Agency



NO MASK CLOTH MASK RESPIRATOR (N95/KN95) SURGICAL MASK WE STILL STRONGLY 56% RECOMMEND lower odds 66% MASKING lower odd 83% ower odds

Masks have been effective at lowering the odds of

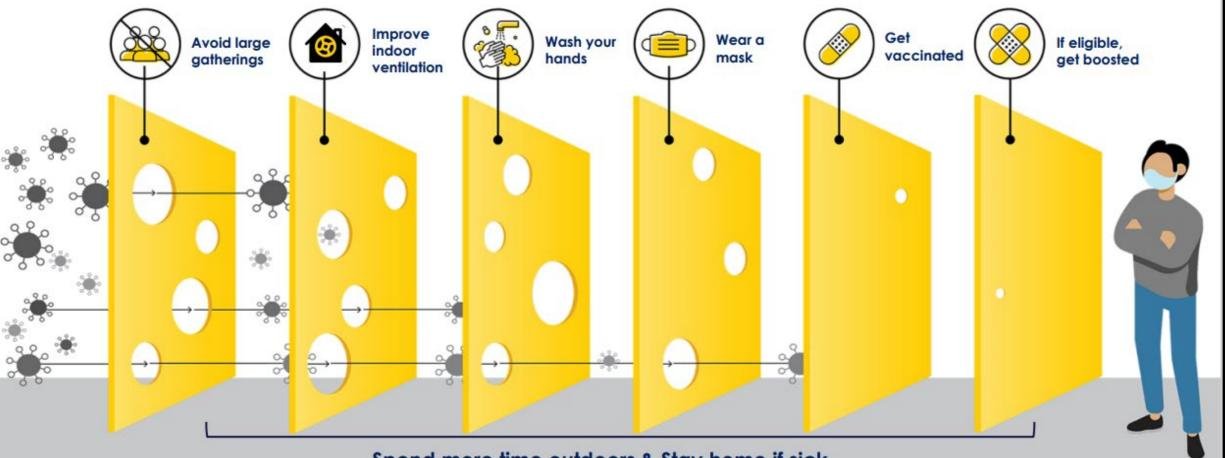
COVID-19 infection and reducing transmission

Source: CDC MMWR





Multiple layers of protection against COVID-19 infection



Spend more time outdoors & Stay home if sick





CDC PREVENTION STEPS TO TAKE BASED ON COVID-19 COMMUNITY LEVEL

- Layered prevention strategies limit severe disease and reduce the potential for strain on the healthcare system.
- Gives individual/household recommendations and community recommendations

Low	Medium	High
 Stay <u>up to date</u> with COVID-19 vaccines <u>Get tested</u> if you have symptoms 	 If you are <u>at high risk for</u> <u>severe illness</u>, talk to your healthcare provider about whether you need to wear a mask and take other precautions Stay <u>up to date</u> with COVID-19 vaccines <u>Get tested</u> if you have symptoms 	 Wear a <u>mask</u> indoors in public Stay <u>up to date</u> with COVID-19 vaccines <u>Get tested</u> if you have symptoms Additional precautions may be needed for people <u>at high risk for severe illness</u>

People may choose to mask at any time. People with symptoms, a positive test, or exposure to someone with COVID-19 should wear a mask.



NAPA COUNTY

Health & Human Services Agency

COVID-19 Community Levels | CDC



CONSIDERATIONS FOR IMMUNOCOMPROMISED AND HIGH-RISK INDIVIDUALS

- Wear a mask or respirator that provides you with greater protection
- Consider avoiding non-essential indoor activities in public where you could be exposed
- Talk to your healthcare provider about whether you need to wear a mask and take other precautions (e.g., testing)
- Have a plan for rapid testing if needed (e.g., having home tests or access to testing)
- Talk to your healthcare provider about whether you are a candidate for treatments like oral antivirals, PrEP, and monoclonal antibodies



NAPA COUNTY Health & Human Services Agency

https://www.cdc.gov/coronavirus/2019ncov/science/community-levels.html



CALIFORNIA'S SMARTER PLAN

- Shots
- Masks
- Awareness
- Readiness
- Testing
- Education
- Rx –treatments

Ability to administer at least **200,000 vaccines per day** on top of existing pharmacy and provider infrastructure

Maintain a stockpile of **75 million high quality masks** and the ability to distribute them as needed

Maintain ability to promote vaccination, masking, and other mitigation measures in all **58 counties**. Support engagement with at least **150 community based organizations**

Maintain wastewater surveillance in all regions and enhance respiratory surveillance in the healthcare system while continuing to sequence at least **10% of positive** COVID-19 test specimens. Ability to add **3,000** clinical staff within **2 – 3 weeks** of need and across various healthcare facility types

Maintain commercial and local public health capacity statewide to perform at least **500,000 tests per day** (PCR and antigen)

Expand school-based vaccination sites by 25% as eligibility expands

Ensure local entities can order effective therapeutics within 48 hours



NAPA COUNTY Health & Human Services Agency

https://files.covid19.ca.gov/pdf/smarterplan.pdf



CDPH HEALTHCARE BOOSTER ORDER UPDATE

- There has been a growing body of evidence suggesting that a combination of history of SarsCoV2 vaccination and infection can lead to a strong "hybrid" immunity after recovery from infection.
- Allows for workers with completed primary vaccination series and recent infection to defer booster dose by up to 90 days from infection.
 - Healthcare workers: <u>Order</u> <u>Q&A</u>
 - Correctional facilities and detention health workers: Order Q&A
 - Adult care facilities and direct care workers: Order Q&A



NAPA COUNTY

Health & Human Services Agency



CAL OSHA UPDATES

- Provided <u>updates to the FAQ for testing</u> regarding over-thecounter tests
- Provided <u>updates to the FAQ for masking</u>, adjusting to CDPH masking guidance
- Provided more information on exclusion pay and benefits





FDA VRBPAC MEETINGS FOR COVID 19 VACCINES FOR CHILDREN 6 MO TO 4 YEARS



- <u>VRBPAC Meeting on Pfizer COVID 19 Vaccines for Children 6</u> months through 4 years
 - February 15, 2022, 530AM 2PM (8:30AM 5:00PM ET)



NAPA COUNTY

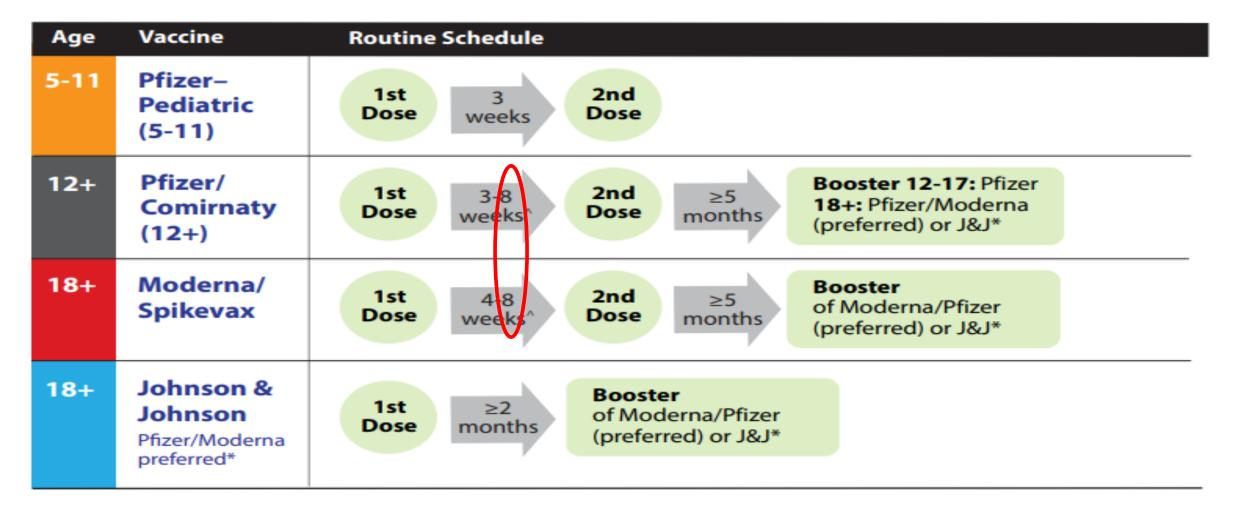


FDA Statement (2/11/2022)



COVID-19 Vaccine Timing by Age





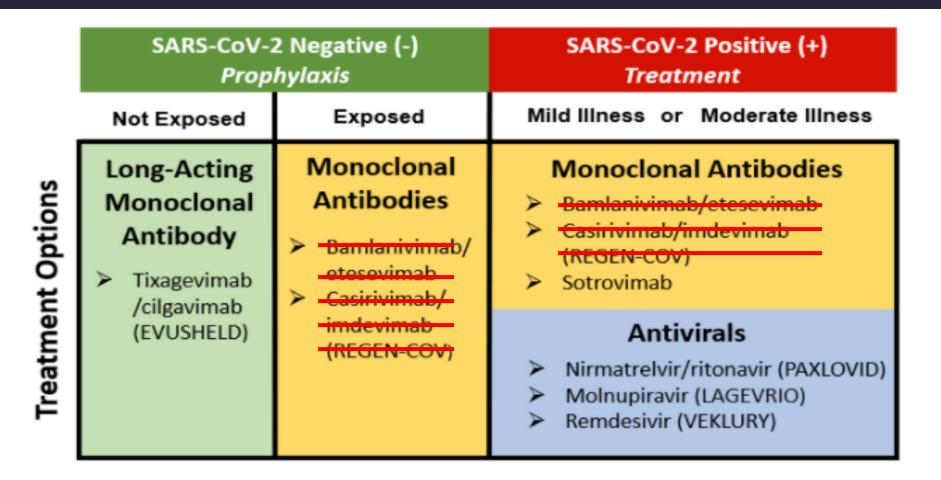


NAPA COUNTY Health & Human Services Agency

8-week interval between the first and second doses of a primary mRNA vaccine schedule in 12 plus to decrease risk of myocarditis



Age	Vaccine	Schedule if Moderately or Severely Immunocompromised			
5-11	Pfizer– Pediatric (5-11)	1st 3 2nd ≥4 3rd Dose weeks Dose			
12+	Pfizer (12+)	1st Dose3 weeks2nd Dose≥4 weeks3rd Dose≥3 monthsBooster 12-17: Pfizer 			
18+	Moderna/ Spikevax	1st Dose4 weeks2nd Dose≥4 			
18+	Johnson & Johnson Moderna/Pfizer preferred*	1st Dose4 weeks2nd Dose of Pfizer or Moderna≥2 monthsBooster of Moderna/Pfizer (preferred) or J&J*			
	NAPA COUNTY Health & Human Services Agency Does NOT apply to those who are immunocompromised				



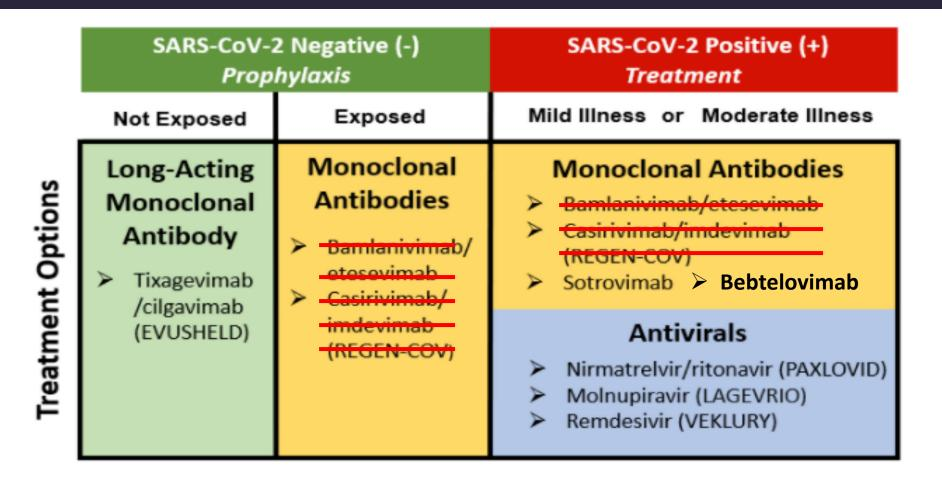
Bamlanivimab/etesevimab and casirivimab/imdevimab are not effective against the Omicron variant and are currently not authorized for use in any US state per the FDA.



NAPA COUNTY

Health & Human Services Agency Get the Facts on COVID-19 Treatments (ca.gov)





Bamlanivimab/etesevimab and casirivimab/imdevimab are not effective against the Omicron variant and are currently not authorized for use in any US state per the FDA.



NAPA COUNTY

Health & Human Services Agency <u>Get the Facts on COVID-19 Treatments (ca.gov)</u>



EVUSHELD

- The FDA recently announced a modification to the Emergency Use Authorization for Evusheld, which is used to prevent COVID-19 among those who are immunocompromised.
- Evusheld now should be administered as an initial dose of 600mg.
- Individuals who already received the previously authorized initial 300mg dose should receive a second Evusheld dose as soon as possible.

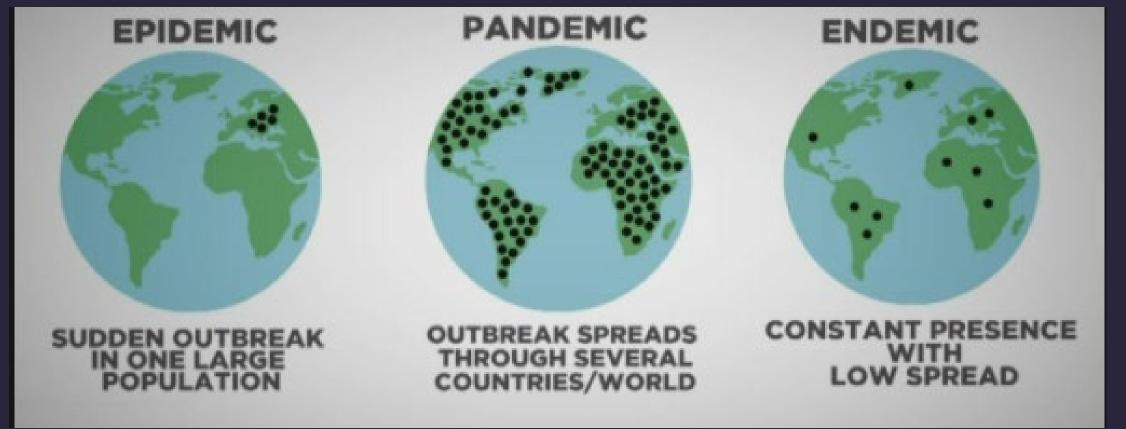


NAPA COUNTY

Health & Human Services Agency



GETTING TO "ENDEMIC" IS A JOURNEY AND NOT A DESTINATION





Health & Human Services Agency

NAPA COUNTY



RIDING THE COVID WAVES



COVID-19 TOOLBOX